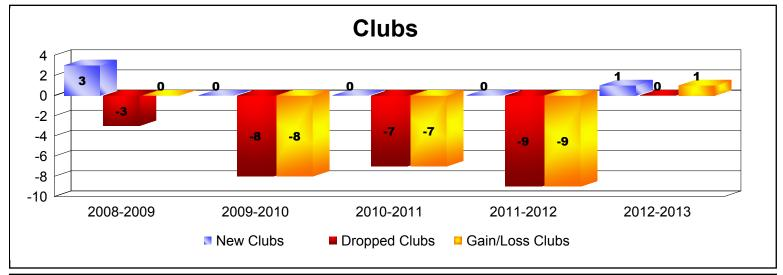
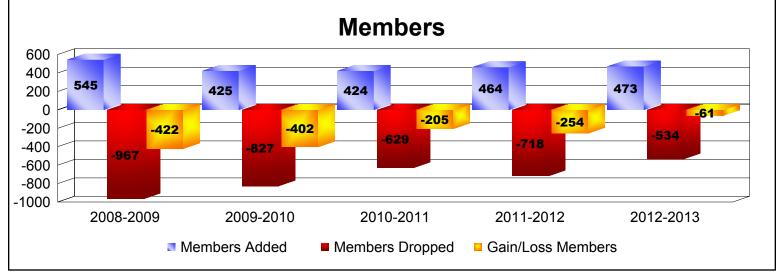
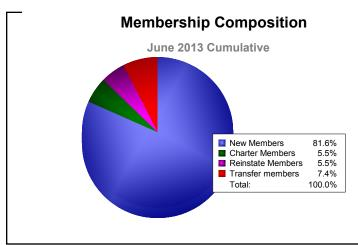
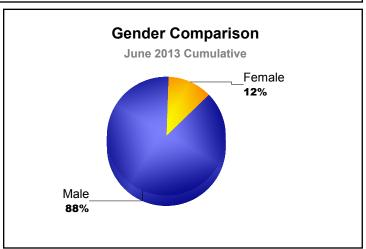
District 335 B As of June 2013 Cumulative

Year	New Clubs	Dropped Clubs	Gain/ Loss Clubs	New Members	Charter Members	Reinstate Members	Transfer Members	Total Member Added	Total Members Dropped	Gain/ Loss Members
2008-2009	3	-3	0	402	88	8	47	545	-967	-422
2009-2010	0	-8	-8	375	0	10	40	425	-827	-402
2010-2011	0	-7	-7	389	0	13	22	424	-629	-205
2011-2012	0	-9	-9	402	0	18	44	464	-718	-254
2012-2013	1	0	1	386	26	26	35	473	-534	-61
Average	1	-5	-5	391	23	15	38	466	-735	-269









MBR0065 Page 1 of 1 9/12/2013 11:20:08AM